FACTSHEETVacuum Chambers

Why vacuum pack?

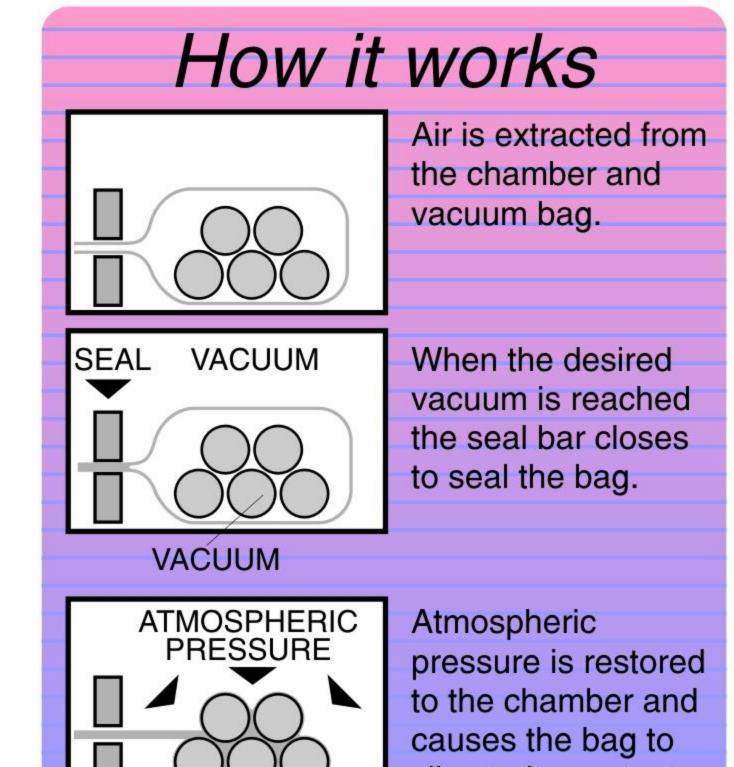
Exposure to air aids the growth of bacteria in most foods. Sealing the food in a bag from which the air has been removed greatly inhibits bacterial growth. Foods stay fresh longer and retain their flavour, nutritional value and sales appeal.

Which foods can be vacuum packed?

Any food can be vacuum packed but the unique characteristics of each food must be considered: for example delicate foods such as berries might be crushed by a high vacuum. This is often overcome by freezing the berries first or using gas. See "Which foods need gas flush?" (Right). T-bone steaks might pierce the vacuum bag. See "Soft air" (below).

How long do vacuum packed foods last?

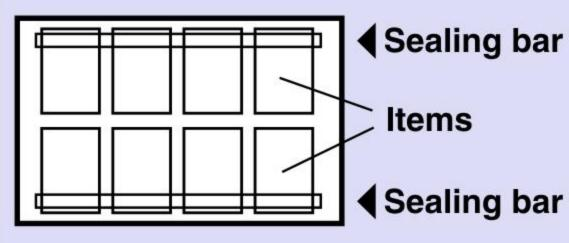
Some foods will last up to 5 times longer than without vacuum packing. But it depends on the type of food and its quality before packing. It also depends on the quality of barrier bag used and the strength of the seal. It is important to remember that foods that normally need to be kept cool to prevent spoilage need to be refrigerated or frozen as usual.





Sealing bars

Some machines have 2 sealing bars. This enables more items to be packed simultaneously.



Soft air

Soft air restores the chamber to atmospheric pressure gradually. This helps prevent soft items from being crushed, sharp items from piercing the bag, and allows the bag to settle flat against the contents without wrinkles.

The machines

The best size machine for the job is the one that will pack the most items in the one vacuum cycle.




Chamber lining The choice is

aluminium or stainless steel. Stainless steel is more corrosion resistant and easy to clean, therefore it is best for "wet" items such as fresh meat and fish. **Gas flush**

After the air is extracted but before the chamber atmosphere is returned to normal, a gas is added to the vacuum bag. Various gases or combinations of gases including nitrogen and carbon dioxide are used according to the result required.


Why use gas?

Whilst most foods don't require gas flush, it is useful when a soft pack is required.



For example, delicate fruits or berries might lose their appealing appearance under a vacuum. By replacing the air with an inert

gas such as nitrogen, the food is protected without the need for a high vacuum.



Meat is particularly prone to spoilage by bacteria when exposed to oxygen. Evan after vacuum packing some

bacteria might remain trapped in the meat. Carbon dioxide can be added to further inhibit bacterial growth. Fresh meat absorbs carbon dioxide so the bag will soon regain its vacuum packed form.

Process display

Displays the selected process setting. Shows seconds to go for the active process.

The best settings for the jobVacuum timeSeal time

Program set-up

Program display

Displays the selected progam (0 to 9)

Process lights

Indicate which process is selected or active.

Process selectors

Scroll through the program _ processes.

Program selector

Scroll through to select the program required. The program number appears in the program display (Top left).

Re-program

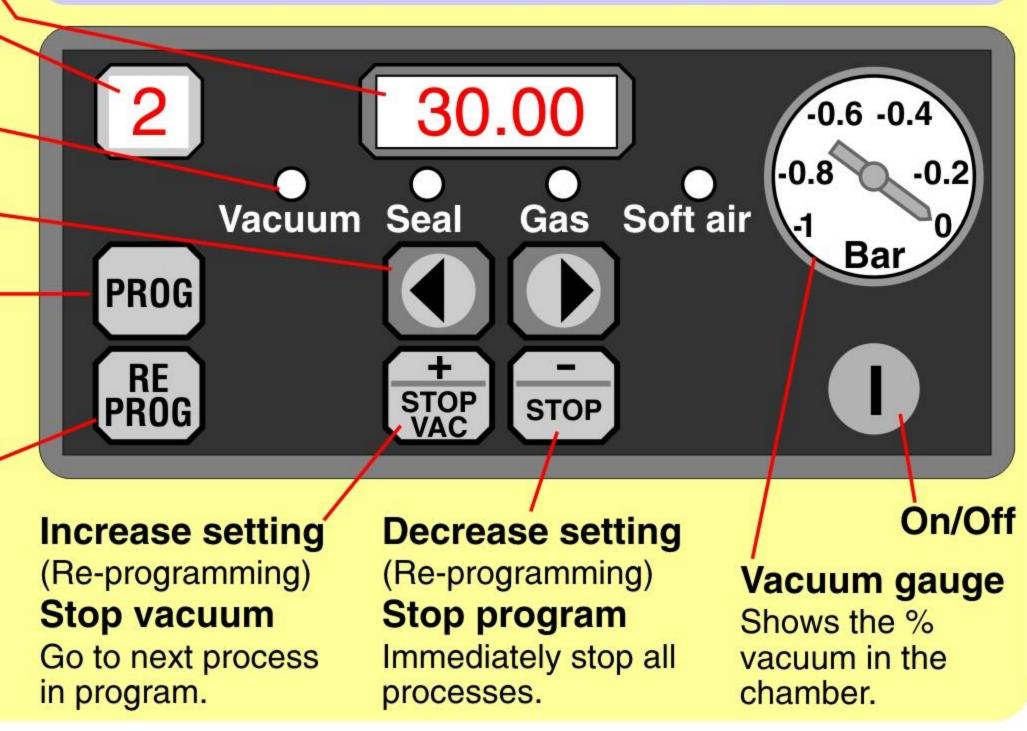
Press before reprogramming. Press after to store the new settings.

Depends on size of item/s in chamber. Use Method 2 in Program Set-up panel (Right).

Varies with thickness and type of bag. Test systematically until a strong seal is made.

Soft air and Gas flush

Test systematically until the desired result is achieved. See "Soft air" (Above) and "Why gas flush" (Right).



Method 1: Manual

- 1. Open lid and turn machine on.
- 2. Press **PROG** to select a program.
- 3. Press **REPROG** until program number flashes.
- Press ◀ ► to select the Vacuum, Seal or Soft air process.
- 5. Press +- to change the setting.
- 6. Repeat 4 and 5 for each process.
- 7. Press REPROG to store changes.
- 8. Machine is ready when program number stops flashing.

Method 2: Sensor

- 1. Turn machine on.
- 2. Press PROG to select a program.
- 3. Press **REPROG** until program number flashes.
- 4. Put the article in a vacuum bag, in the chamber and close the lid.
- 5. When the Vacuum gauge shows -1, press STOP VAC
- If the seal and soft air result is okay press **REPROG** to store the new settings.

www.getpacked.com.au

WARNING: All data in this brochure is provided as a guide only and should not be used in writing specifications. Purchasers should test any product offered herein to determine suitability for their particular purpose. July 2008



FACT SHEET Vacuum Chambers

5-VH43

Machine size (WxDxH) mm 330 x 450 x 295 Chamber size (WxDxH) mm 270 x 310 x 85 Sealing bar length mm 270 Voltage/ph/freq. (V/ph/Hz) 240/1/50 Pump capacity m³/hr 4 Number of gas pipes 0



5-VH153HG

Machine size (WxDxH) mm 490 x 610 x 445 Chamber size (WxDxH) mm 420 x 370 x 180 Sealing bar length mm 410 Voltage/ph/freq. (V/ph/Hz) 240/1/50 Pump capacity m³/hr 21 Number of gas pipes 2



5-VH43H

Machine size (WxDxH) mm 330 x 450 x 295 Chamber size (WxDxH) mm 270 x 310 x 85



5-VH163H

Machine size (WxDxH) mm 490 x 610 x 445 Chamber size (WxDxH) mm 410 x 460 x 180 Sealing bar length mm 410 240/1/50 Voltage/ph/freq. (V/ph/Hz) Pump capacity m³/hr 21 Number of gas pipes 0



VH163HG

Venus SVH 163H

Sealing bar length mm270Voltage/ph/freq. (V/ph/Hz)240/1/50Pump capacity m³/hr4Number of gas pipes0	Chamber size (WXDXH) mm	270 x 310 x 85
Pump capacity m ³ /hr 4	Sealing bar length mm	270
	Voltage/ph/freq. (V/ph/Hz)	240/1/50
Number of gas pipes 0	Pump capacity m3/hr	4
	Number of gas pipes	0

5-VH163HG

Machine size (WxDxH) mm 490 x 610 x 445 Chamber size (WxDxH) mm 410 x 460 x 180 Sealing bar length mm 410 240/1/50 Voltage/ph/freq. (V/ph/Hz) 21 Pump capacity m³/hr Number of gas pipes 2

Machine size (WxDxH) mm 700 x 690 x 1070 Chamber size (WxDxH) mm 510 x 500 x 230 Sealing bar length mm 2 x 510 Voltage/ph/freq. (V/ph/Hz) 415/3/50 63

0

2 x 610

415/3/50

8 (optional)

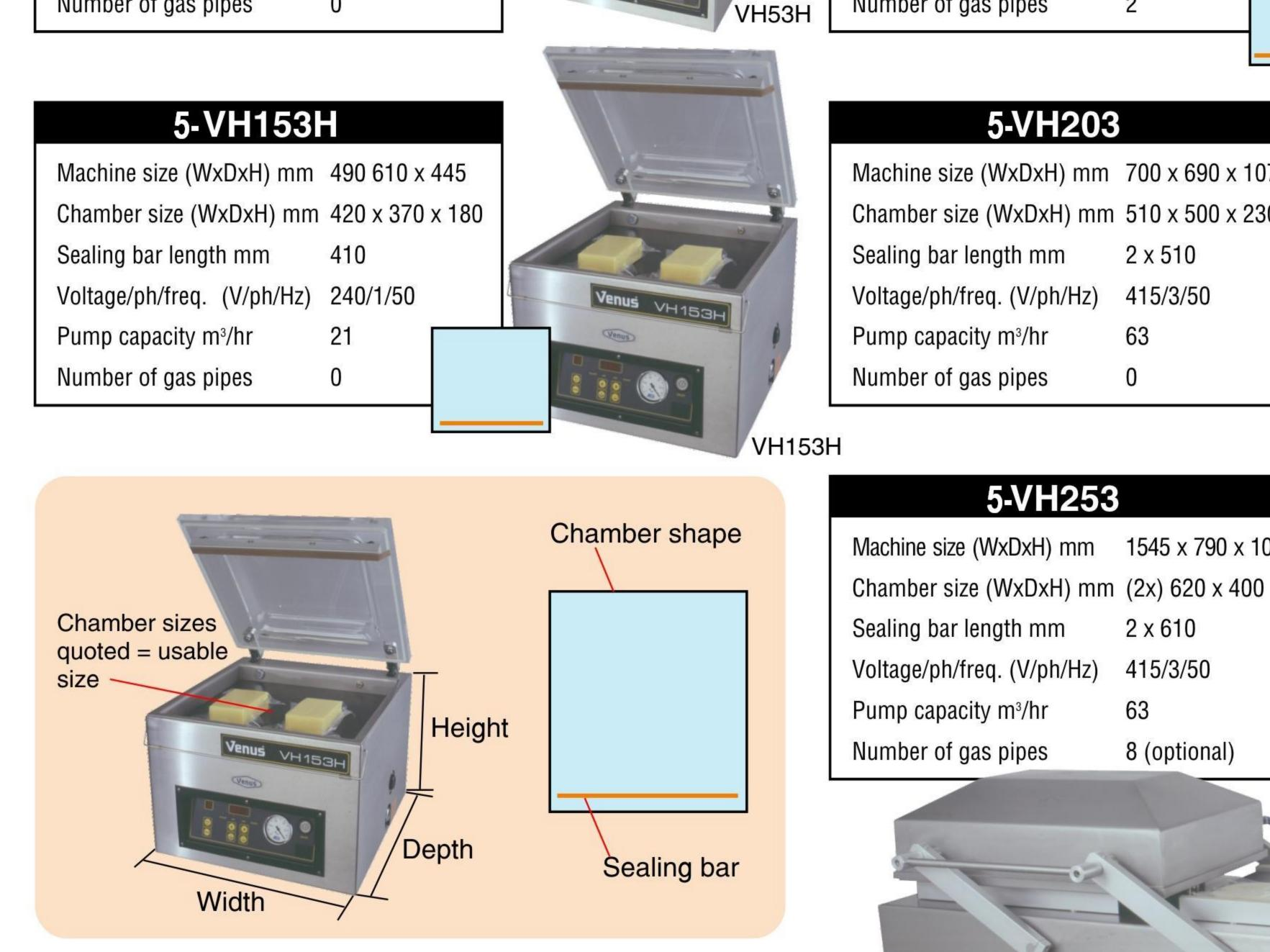
63

VH163H Venus VH163H

5-VH53H

Machine size (WxDxH) mm	330 x 450 x 295
Chamber size (WxDxH) mm	280 x 310 x 130
Sealing bar length mm	270
Voltage/ph/freq. (V/ph/Hz)	240/1/50
Pump capacity m3/hr	8
Number of gas pipes	0

Machine size (WxDxH) mm 490 610 x 445 Chamber size (WxDxH) mm 420 x 370 x 180 Sealing bar length mm 410 Voltage/ph/freq. (V/ph/Hz) 240/1/50



www.getpacked.com.au

WARNING: All data in this brochure is provided as a guide only and should not be used in writing specifications. Purchasers should test any product offered herein to determine suitability for their particular purpose. July 2008

Venus ----Venus 1545 x 790 x 1090 VH203



